CE407 SEPARATIONS

Lecture 05

Instructor: David Courtemanche



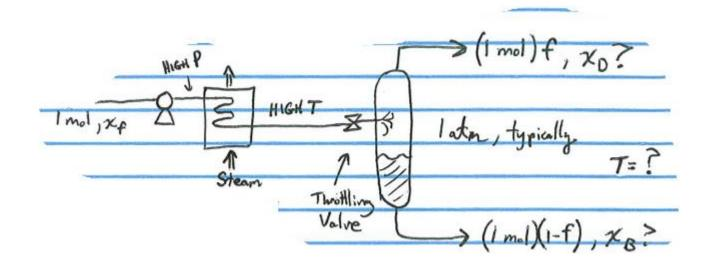
University at Buffalo Department of Chemical and Biological Engineering School of Engineering and Applied Sciences

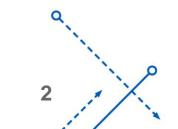


Flash Distillation

McSH pp 663-667

- A liquid mixture is heated under pressure
 - Back pressure in the line (provided by the throttling valve) keeps the mixture in the liquid phase
- Downstream of the throttling valve the liquid "flashes" into a combination of liquid and vapor
 - The temperature places the mixture in the two phase region for the lower pressure
- The lighter component preferentially goes into the vapor phase

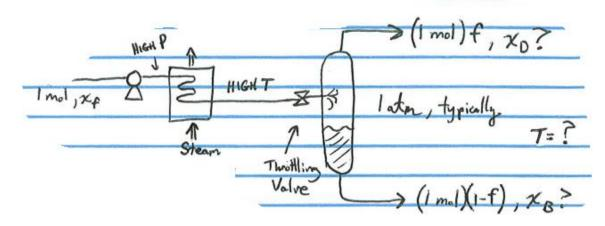


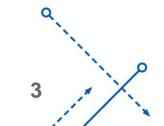




Flash Distillation, continued

- The mole fractions \mathbf{x}_{d} and \mathbf{x}_{b} are in equilibrium with one another
- f is the molar fraction of the feed that goes to the vapor phase
 - For 1 mole of feed there will be f moles of vapor and (1 f) moles of liquid
- In our course we will be specifying f and \mathbf{x}_{f} , the mole fraction in the feed stream
- The preheating of the feed provides the enthalpy needed for the phase change to occur
- We won't deal with design of the Flash Drum
 - Sized so that upward velocity of vapor is slow enough to allow liquid droplets to fall
 - Residence time of 5 to 10 minutes







Flash Distillation, continued

Material Balance

> **Total Moles** Light Component

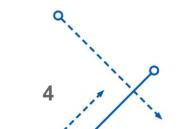
1 mol = (1 mol)f + (1 mol)(1-f) $(1 \text{ mol}) \mathbf{x}_{f} = (1 \text{ mol}) f \mathbf{x}_{D} + (1 \text{ mol}) (1 - f) \mathbf{x}_{B}$

 $\mathbf{x}_{\mathbf{D}} = \mathbf{y}$ and $\mathbf{x}_{\mathbf{B}} = \mathbf{x}$

 $x_{f} = f y + (1 - f) x$

 $y = \frac{x_F}{f} - \left(\frac{1-f}{f}\right)x$ Rearrange

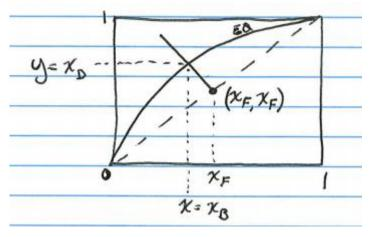







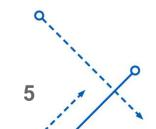
Flash Distillation Graphical Method

- Want to determine what the mole fractions of both the liquid and vapor phases will be
- The solution must satisfy material balance and equilibrium conditions
 - All solutions satisfying material balance will fall on this line: $y = \frac{x_F}{f} \left(\frac{1-f}{f}\right)x$
 - The line will have slope = $-\left(\frac{1-f}{f}\right)$ and will pass through point $(\mathbf{x}_{F}, \mathbf{x}_{F})$
 - All solutions satisfying equilibrium conditions will lie on VLE curve
 - The intersection of this line and the VLE curve will satisfy both conditions



 Now that you have (x, y), you can determine the Flash temperature on the T_{xy} diagram







Flash Distillation Analytical Method McSH pp 741-742

- This method applies to both binary and multicomponent flash calculations
 - i runs from 1 to N, where N is the number of components
 - $y_i = x_{iD}$ and $x_i = x_{iB}$ (first subscript refers to component, second to phase)
- Mole Balance
- Equilibrium Condition
- Substitute EQ into mole balance

 $\mathbf{x}_{iF} = f \mathbf{y}_i + (1 - f) \mathbf{x}_i$

$$\mathbf{y}_{i} = \mathbf{k}_{i} \mathbf{x}_{i}$$

$$\mathbf{x}_{iF} = f \mathbf{k}_i \mathbf{x}_i + (1 - f) \mathbf{x}_i = [f (\mathbf{k}_i - 1) + 1] \mathbf{x}_i$$

- Which leads to $x_i = \frac{1}{f(k)}$
 - $x_i = \frac{x_{iF}}{f(k_i 1) + 1}$
- We know that the sum of all the liquid mole fractions has to be equal to 1
- $\sum_{i=1}^{N} \frac{x_{iF}}{f(k_i 1) + 1} = 1$ eq 22.12 in McSH
 - We know all of the x_{iF}
 - The k_i depend on Temperature and Pressure
 - As we know the pressure that leaves one unknown (Temperature) in the equation

.

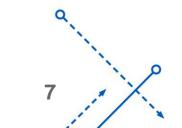


Flash Distillation Analytical Method McSH pp 741-742

- Alternate method leads to
- Which leads to $\sum_{i=1}^{N} \frac{k_i x_{iF}}{f(k_i 1) + 1} = 1$

- In either case one solves for the temperature that results in a sum = 1
 - Temperature is hiding in \mathbf{k}_i as part of \mathbf{P}_i^{sat} , which depends on Antoine equation
 - This is extremely non-linear but relatively simple to solve using Matlab or the Solver function in Excel

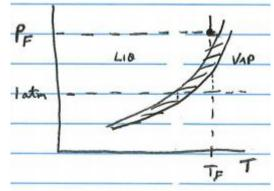
 $y_i = \frac{k_i x_{iF}}{f(k_i - 1) + 1}$

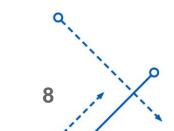




Flash Distillation

- Pressure change across the throttling valve is key
- If we were to heat feed up to T_F at 1 atm, we would start to boil in the pipe and not achieve the separation.
- The higher pressure in the pipe allows us to add enthalpy without having any phase change
- By dropping the pressure we can enter the two-phase region
 - Note that in this drawing dropping all of the way to 1 atmosphere would lead to entering an all-vapor phase condition, so you would drop to an intermediate pressure or heat to a lower temperature







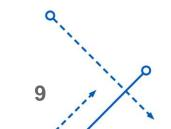
Flash Distillation

- What determines *f*?
- Enthalpy Balance

H in = H out

(1 mol) $H_F(T_F, x_F) = (1 \text{ mol})_f H_y(T, y) + (1 \text{ mol}) (1-f) Hx(T,x)$

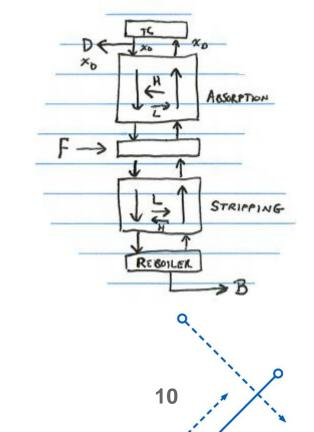
- Enthalpy is dependent on Composition and Temperature
 - Very little dependence on Pressure
- Procedure (given T_F and x_F)
 - Guess a value for f
 - Solve Flash problem as before to get T, x, and y
 - Calculate enthalpies
 - Check enthalpy balance. If it doesn't work out, adjust *f* until it converges





Continuous Distillation with Reflux McSH pp 668-670

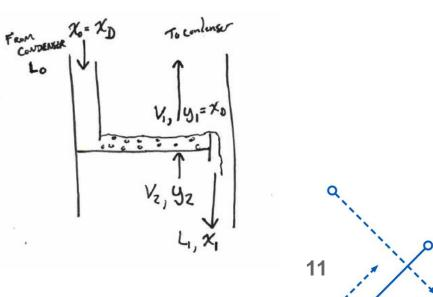
- In absorption and stripping we clean one stream by introducing a second one and contaminating that second stream
- Flash distillation splits a stream in two streams, one having increased mole fraction of the light component, one of increased mole fraction of heavy component
 - Unfortunately, flash is limited in the amount of enrichment achievable
- Distillation with Reflux can lead to high purity in both streams
 - Column has both Absorption and Stripping section
 - Liquid flows down column / vapor flows up column
 - Light component transfers from liquid to vapor stream
 - Heavy component transfers from vapor to liquid stream
 - Feed stream is split into two streams of high purity
 - Above feed entrance the column uses condensed vapor as absorbing liquid (aka Reflux)
 - Below feed the column uses boiled liquid as stripping vapor
 - No additional stream is introduced





Continuous Distillation with Reflux

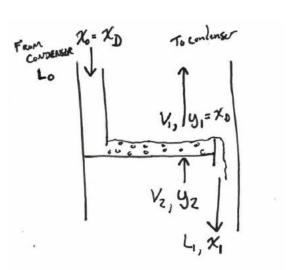
- Vapor leaving the top of the column has mole fraction y_1 and passes through a total condenser which removes enthalpy to create a liquid with mole fraction x_D . Because all of the vapor is condensed the two streams have the same mole fraction. $x_D = y_1$
- The condensed stream is split into distillate stream, D, which leaves the column as a product and the reflux stream, which re-enters the column and flows back down to the first stage. Both of these streams have the same mole fraction, x_D
- Entering Tray #1 we have liquid stream L_0 coming back from condenser with mole fraction $\mathbf{x}_0 = \mathbf{x}_D$ this mixes with vapor steam V_2 , which has mole fraction \mathbf{y}_2
- Exiting Tray #1 we have vapor stream V₁ which has mole fraction y₁ = x_D, also exiting is liquid stream L₁, which has mole fraction x₁

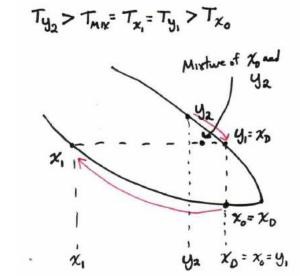


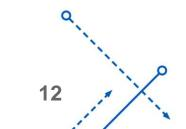


Continuous Distillation with Reflux

- Steams L_0 and V_2 combine to form two phase mixture which has a composition and temperature which is intermediate of both of the original streams (Due to molar balance and enthalpy balance)
- The vapor and liquid which exit are in equilibrium with one another at the "mixture" temperature
 - The vapor has composition $\mathbf{x}_{\mathbf{D}}$ and the liquid has composition $\mathbf{x}_{\mathbf{1}}$
- The vapor has come in with composition y_2 and left with composition x_D . Note that $x_D > y_2$
- The liquid has come in with composition x_D and left with composition x_1 . Note that $x_1 < x_D$
- Vapor is being enriched and liquid is being stripped of the light component



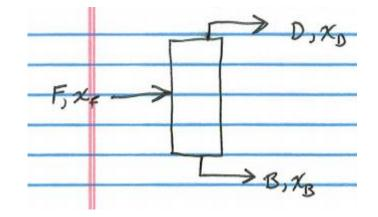


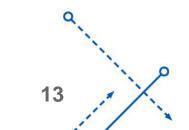




Binary Distillation

- Mole fractions refer to the light component
- Feed enters at a rate of F moles/min with composition x_F
- Distillate exits from condenser at a rate of **D** moles/min with composition **x**_D
- Bottoms exit from Reboiler at a rate of **B** moles/min with composition **x**_B
- **F** and $\mathbf{x}_{\mathbf{F}}$ are a given (the stream you are trying purify sets these values)
- The mole fractions of the product $({\bf x}_{\rm D}$ and ${\bf x}_{\rm B})$ are specified to meet the customers' needs







Overall Material (Mole) Balances

- Total Moles
- Moles of Light Component
- Substitute eq 1 into eq 2

$$F = D + B$$
 eq 1

$$Fx_F = Dx_D + Bx_B$$
 eq 2

$$Fx_F = Dx_D + (F - D)x_B$$

$$F(x_F - x_P) = D(x_P - x_P)$$

• Leads to

$$D = F\left(\frac{x_F - x_B}{x_D - x_B}\right)$$
$$\mathbf{B} = F\left(\frac{x_D - x_F}{x_D - x_B}\right)$$

- These equations are just material balances!
 - I usually just do the material balances directly and don't memorize these equations, but most students like to use the equations as shown in the box...

14



Percent Recovery Specification

• Rather than specify the mole fraction of distillate and bottoms it is also common to specify the percentage of moles of the light component in the feed stream that make it to the distillate stream (also percentage of moles of heavy component in feed that reach the Bottoms)

DO NOT CONFUSE THIS WITH XD AND XB

• Percent Recovery of light component in the distillate =

 $\frac{molar flow of light component in distillate}{molar flow of light component in feed} x 100\% = \frac{Dx_D}{Fx_F} x 100\%$

• Percent Recovery of heavy component in the bottoms =

 $\frac{\text{molar flow of heavy component in bottoms}}{\text{molar flow of heavy component in feed}} x 100\% = \frac{B(1 - x_B)}{F(1 - x_F)} x 100\%$

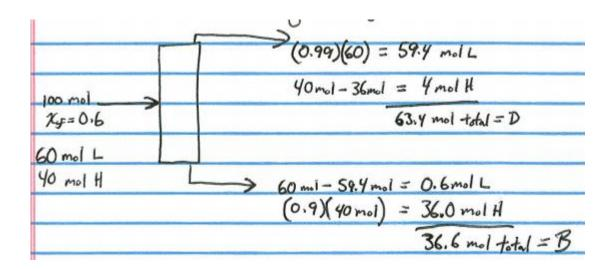
15

• If the specification is a "fractional" recovery, then the "x 100%" part does not apply



Working with % Recoveries

- Specification: 99% recovery of light component in distillate
- Specification: 90% recovery of heavy component in bottoms



- $x_D = \frac{59.4}{_{63.4}} = 0.9369$
- $x_B = \frac{0.6}{36.6} = 0.0164$
- Interestingly high recovery of light component does not necessarily lead to x_D very close to 1, but it does mean that x_B will be quite close to 0
- High recovery of heavy component does lead to x_D very close to 1, but not necessarily x_B quite close to 0

16